







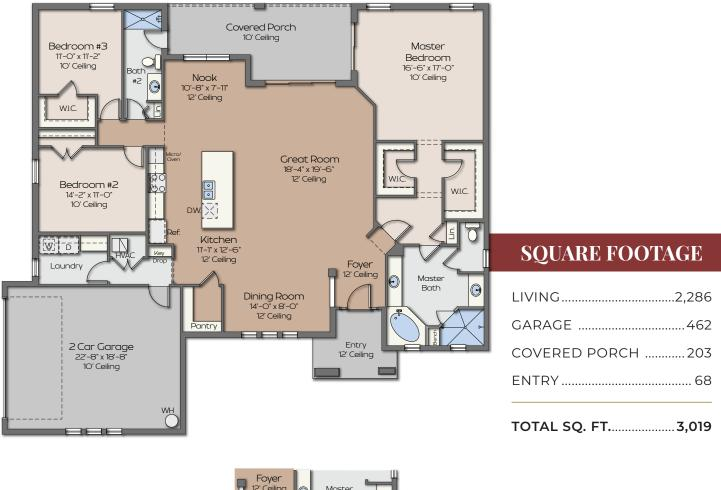
3,019 SQ. FT. 3 BEDROOM, 2 BATH, 2-CAR GARAGE

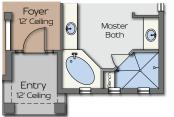
Floor plans and elevations are artist's concepts and may vary in precise detail from the plans and specifications. LifeStyle Homes reserves the right to change prices, plans, features, dimensions and specifications without notice. Elevations and floor plans are subject to Homeowner Association (HOA) restrictions. Subject to errors, omissions, deletions and availability. CBC1263082



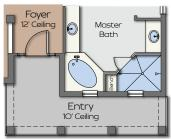






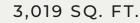


Coastal Elevation (55 Sq. Ft. Entry)



Farmhouse Elevation (139 Sq. Ft. Entry)





Г. | 3 BEDROOM, 2 BATH, 2-CAR GARAGE



Floor plans and elevations are artist's concepts and may vary in precise detail from the plans and specifications. LifeStyle Homes reserves the right to change prices, plans, features, dimensions and specifications without notice. Elevations and floor plans are subject to Homeowner Association (HOA) restrictions. Subject to errors, omissions, deletions and availability. CBC1263082